## Office of the Principal COLLEGE RAMBAN **DEGREE** GOVT.

Prof. Archana Kaul Principal



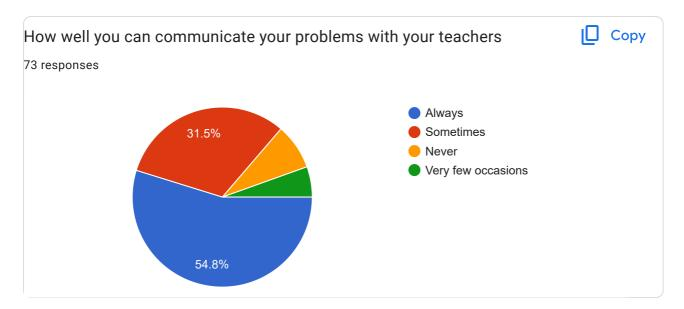
NAAC Accredited Email: principalgderamban@gmail.com Website: www.gderamban.com Jammu & Kashmir-182148 Phone No. 9419167464

> Ref. No. Rbn/Coll/24/1/24 Dated 28 / 12 /2024

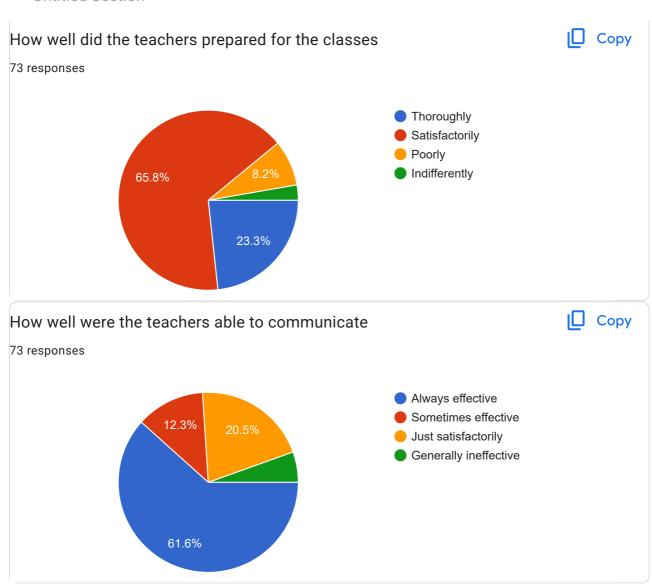
## **Summary Report of Student Satisfaction Survey 2023-24**

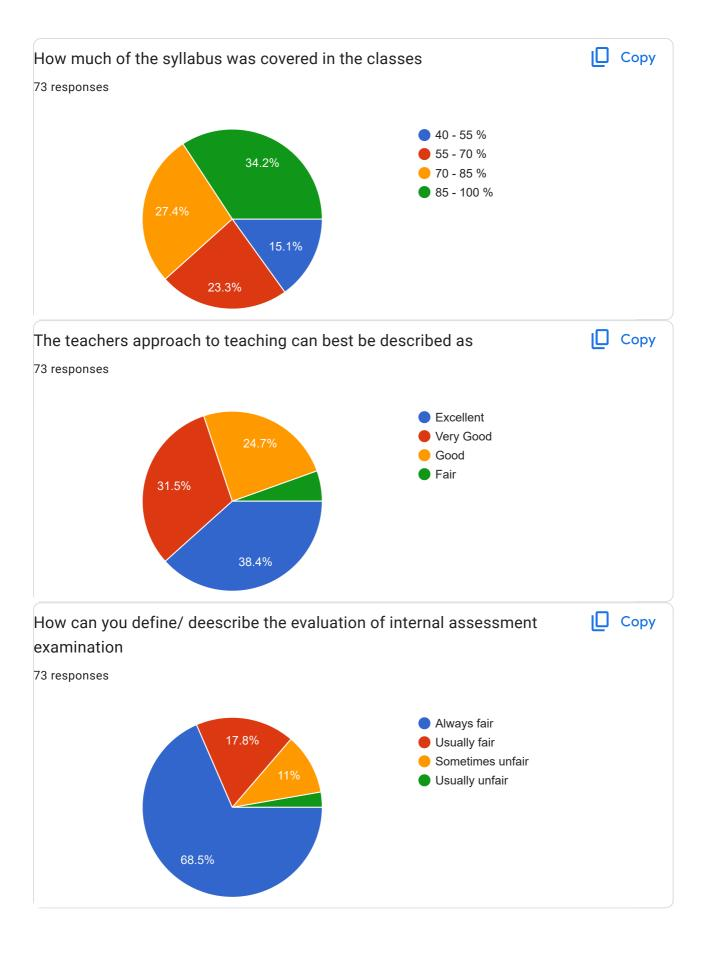
S. No.	QUESTION	RESPONSE	
NO. 01	How well you can communicate your problems	Always : 54.8 %	Sometimes: 31.5 %
51	with your teachers	Never: 8.2 %	Very few occasions: 5.5 %
02	How well did the teachers prepared for the classes	Thoroughly: 23.3 %	Satisfactorily: 65.8 %
		Poorly: 8.2 %	Indifferently: 2.7 %
03	How well were the teachers able to communicate	Always effective: 61.6 %	
		Just satisfactorily: 20.5 %	
04	How much of the syllabus was covered in the classes	40 - 55 % : 15.1 %	55 - 70 %: 23.3 %
		70 - 85 %: 27.4 %	85 - 100 %: 34.2 %
05	The teachers approach to teaching can best be described as	Excellent: 38.4 %	Very Good: 31.5 %
		Good: 24.7 %	Fair: 5.5 %
06	How can you define/ describe the evaluation of	Always fair: 68.5 %	Usually fair: 17.8 %
	internal assessment examination	Sometimes unfair: 11 %	Usually unfair: 2.7 %
07	Was your performance in assignments discussed with you	Everytime: 42.5 %	Usually: 30.1 %
		Occasionally: 9.6 %	Rarely: 17.8 %
08	Do the teachers find out your weaknesses and help you to overcome these weaknesses	Always: 49.3 %	Usually: 17.8 %
		Sometimes: 13.7 %	Never: 19.2 %s
09	Do the teachers encourage you to participate in extra-curricular activities	Always: 69.9 %	Usually: 13.7 %
		Sometimes: 9.6 %	Never: 6.8 %
10	Are the teachers ready to help you even after regular class hours	Always: 67.1 %	Usually: 17.8 %
		Sometimes: 9.6 %	Never: 5.5 %
11	Do the teachers use computer aided teaching methods such as LCD projector, Multimedia to teach	Always: 26 %	Usually: 20.5 %
		Sometimes: 24.7 %	Never: 28.8 %
12	Are the Library resources and information sufficient to meet your needs	Always: 45.2 %	Usually: 16.4 %
		Sometimes: 20.5 %	Never: 17.8 %
13	The institution provide you many opportunities to learn and grow in your life	Strongly Agree: 28.8 %	Agree: 43.8 %
		Neutral: 17.8 %	Disagree: 28.8 %
14	The teachers identify your strengths and encourage you providing right level of challenges	Fully: 47.9 %	Reasonably: 31.5 %
		Partially: 8.2 %	Strongly: 12.3 %
15	What do you think about the regularity of classes in your department	Very good: 46.6 %	Good: 28.8 %
		Average: 19.2 %	Not good: 5.5 %
16	What do you think about the behaviour of the	Very good: 50.7 %	Good: 37 %
	teacher of your class	Average: 8.2 %	Not good: 4.1 %

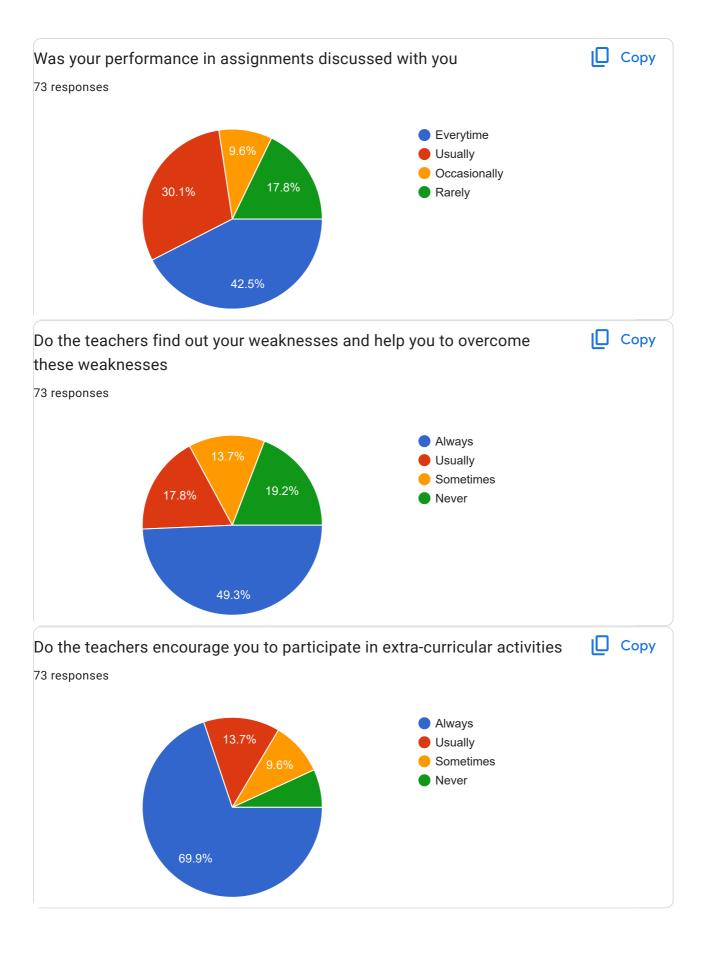
PRINCIPAL Degree College Ramban

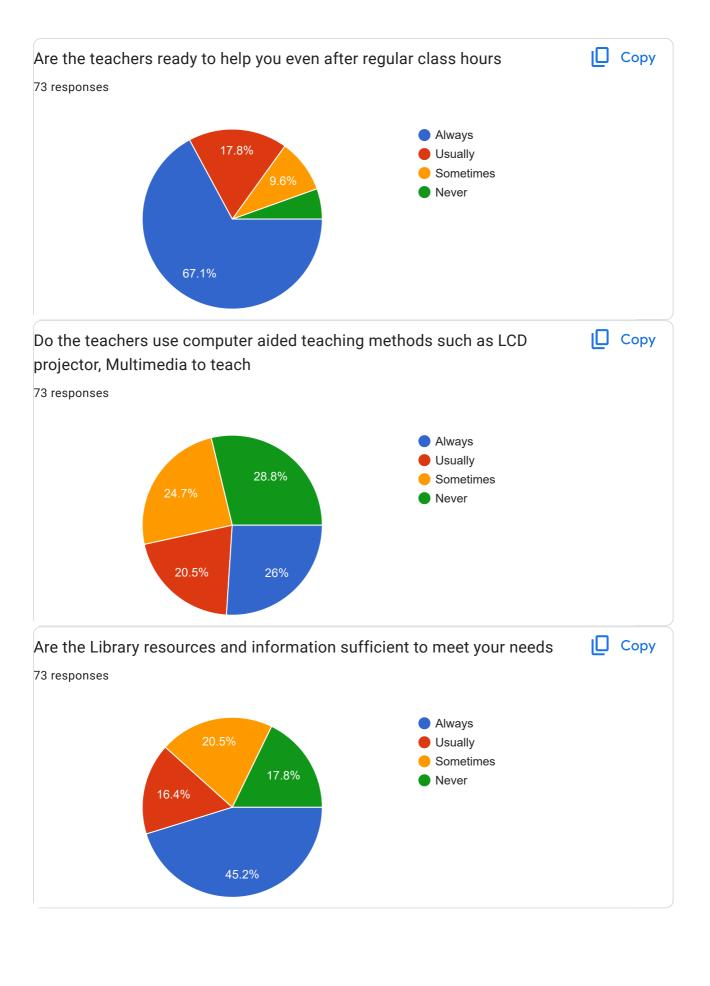


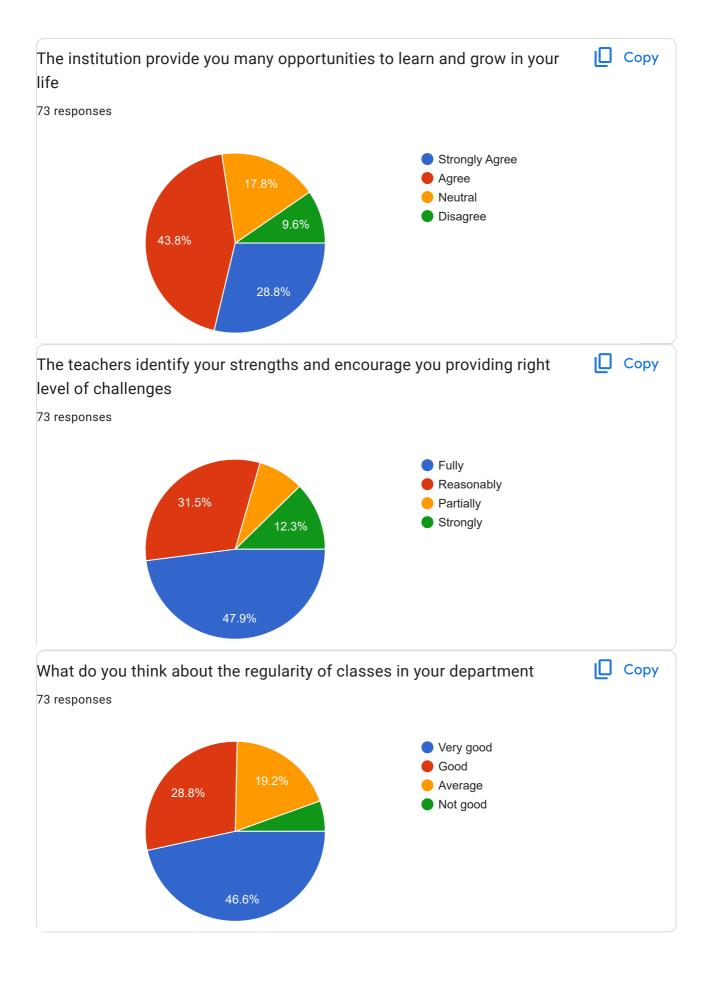
## **Untitled Section**

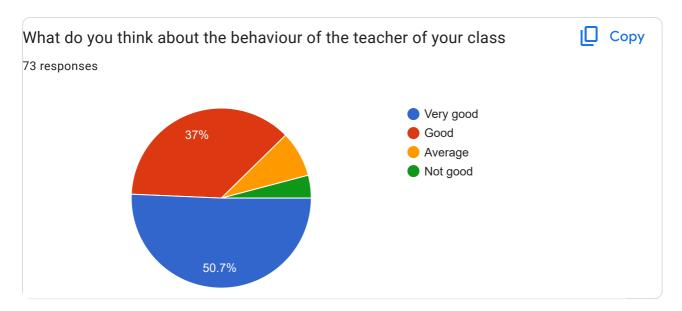












This content is neither created nor endorsed by Google. - <u>Terms of Service</u> - <u>Privacy Policy</u>

Does this form look suspicious? <u>Report</u>

Google Forms